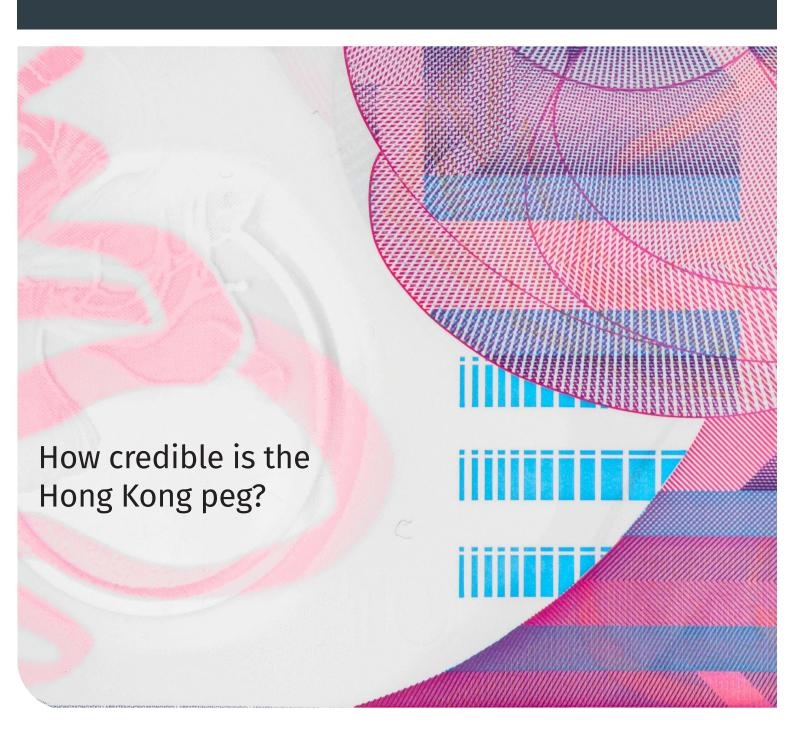


INFOCUS

MACRO COMMENT

MAY 2021



DISCIPLINED BY NATURE. FLEXIBLE BY DESIGN.

The icons alongside represent our investment process. Through a disciplined provision of investment policy and security selection at the global level, regional portfolio management teams have the flexiblility to construct portfolios to meet the specific requirements of our clients.

HIGHLIGHTED IN THIS PUBLICATION:



GLOBAL STRATEGIC ASSET ALLOCATION





GLOBAL SECURITY SELECTION



REGIONAL PORTFOLIO CONSTRUCTION

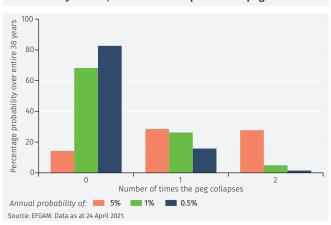
The Hong Kong dollar (HKD) peg to the US dollar (USD) is regularly called into question. While the risk in principle is in either direction, concerns have focussed on the possibility of the Hong Kong Monetary Authority (HKMA) being forced to let the currency weaken beyond 7.85 HKD/USD. In this issue of *Infocus*, EFG chief economist Stefan Gerlach reviews market pricing and comes to some interesting conclusions.

The credibility of Hong Kong's currency board that pegs the HKD to the USD is often a concern for investors. Despite speculation over the years that it may be abandoned, leading the HKD to depreciate against the USD, it has remained unchanged, except for minor technical improvements, since its introduction in October 1983. almost 40 years ago. From the perspective of monetary history, that is a remarkable achievement.

While commentators have typically focused on the risk of a weakening of the HKD, the risk is in principle in both directions, although the HKMA can sell HKD in unlimited amounts to prevent an appreciation. Sustained high growth in China coupled with the opening of its financial system may lead the HKMA at some future stage to switch the peg to the renminbi. If so, the HKD could hypothetically appreciate against the USD.

Focusing on the risk of a depreciation, some back-of-theenvelope calculations illustrate that the fact the currency board is still in place after so many years implies that the likelihood the peg will be overrun must be very low, at least if the past is a guide to the future. Figure 1 below shows the probability of the peg collapsing either not at all or once or twice over the last 38 years, assuming the probability in any one year of it being broken is 5%, 1% or 0.5%.

1. Probability of zero, one or two collapses of the peg



If the annual risk is 5%, the likelihood that it would survive unchanged for 38 years is only about 15% (the orange column at the extreme left of Figure 1). In fact, it is four times as likely that it would have collapsed once or twice. Plainly, the likelihood that the peg will collapse must be much smaller than 5% per year.

If the likelihood that the peg is overrun is 1% per year, then the probability of it operating for 38 years without a collapse is about two-thirds and the probability of one collapse is more than one quarter. While that makes the current outcome more likely than a collapse, it nevertheless implies that luck has been important for sustaining the currency board. That seems a little unlikely.

Assuming an annual risk that the peg is overrun of 0.5% implies that the probability it would have survived for 38 years is over 80%. However, the probability of one collapse is about 16% or 1/6, suggesting a not entirely unlikely possibility.

Different people will draw different conclusions from this simple analysis. However, most would probably argue that the historical evidence suggests the likelihood the peg will be overrun over a twelve-month period is at most 1%, and probably much less than that.

Assessing the credibility of the peg

But how can the credibility of the peg be evaluated at any point in time? One natural way of doing so is to plot the exchange rate against the band defined by the 'strong-side' undertaking at 7.75 HKD/USD and the 'weak-side' undertaking at 7.85 HKD/USD. Figure 2 shows the evolution of the exchange rate against this band since the establishment of the strong side undertaking in the summer of 2005.

The figure shows that the exchange rate was often close to either of the two limits. It was close to the strong-side undertaking for a large part of the period considered, except from March 2018 to October 2019 when it was close to the weak-side undertaking. However, while interesting, the figure provides little information about market expectations of the viability of the peg.

2. HKD/USD exchange rate and the undertaking band 7.86 7.84 7.82 7.80 7.78 7.76 7.74 7.72 13 14 15 16 17 18 19 20 21 2005 06 07 08 09 HKD/USD exchange rate Strong to weak side of the undertaking band

To assess the credibility of the currency board, a simple technique can be used. The test, which is explained in detail in the Appendix, involves computing the range around the USD interest rate for a given maturity that is compatible with the currency board remaining in force. Investors will only be willing to borrow or lend at HKD interest rates outside that range if they believe that the peg may collapse during the period defined by the maturity of the interest rate considered.

Source: FRED, HKMA. Data as at 24 April 2021.

The upper end of the range is given by the USD interest rate, plus the gain from holding USD assets if the HKD depreciates as much as is allowed under the currency board, that is, to 7.85 HKD/USD; the lower end is given by the USD interest rate, minus the loss incurred if the HKD appreciates as much as is allowed, that is, to 7.75 HKD/USD.

The extent of gain or loss depends on where exactly the exchange rate is in the 7.75 – 7.85 HKD/USD band. If it is at the middle of the band, at 7.80 HKD, then the exchange rate gain from holding USD assets will be 0.64% if it depreciates to 7.85 HKD. Similarly, the loss will be 0.64% if it appreciates to 7.75 HKD. This defines a range around the USD interest rate that is compatible with investors being sure that the currency board will continue to operate.

The maturity of the interest rate considered will matter for the width of the interest rate range. If the maturity of interest rates considered is 12 months, the range will be given by the US interest rate ±0.64%. If instead 10-year yields are used, the range will be narrower and equal to the US 10-year yield ±0.06%.2 It follows that the test is more powerful if longerterm interest rates are considered.

Before turning to the results, it is worth highlighting that the analysis assumes investors can borrow and lend at

these interest rates or yields and that there is no default risk premium. The limits of the interest rate range are only approximate if that is not the case.

The perspective of 12-month interest rates

Figure 3 plots the upper and lower limits of the interest rate corridor, together with the 12-month Hong Konk interbank offered rate (Hibor) for the period June 2005 (when a "strong side" undertaking of 7.75 HKD was introduced and the "weak side" undertaking was moved to 7.85 HKD) to March 2021. Between 2005 and 2010, the HKD interest rate was below the range, indicating that investors believed the HKD might strengthen above 7.75 HKD. The cause of this was the appreciation of the renminbi against the USD from the summer of 2005 onward, which fuelled speculation that the HKD peg might be switched to the renminbi and lead to an appreciation of the HKD against the USD. This illustrates the two-sided risk to the HKD peg.

3. Interest rate corridor and 12-month Hibor



Between 2010 and 2017, the 12-month Hibor rate was generally just inside the range, implying that investors believed the peg would remain unchanged. But in August-November 2019 and in February 2020, the Hibor rate rose briefly above the upper limit of the interest rate range, implying that some investors grew concerned that the peg might collapse. However, it recovered quickly and is now well inside the range.

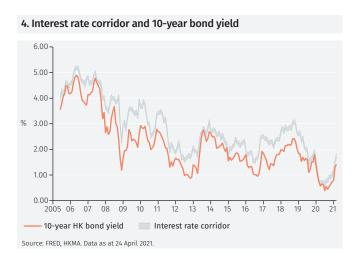
The perspective of 10-year yields

Figure 4 overleaf shows the same calculation, but using 10year yields. The interest rate range is much narrower in this case, for the reasons explained above.

Interestingly, the 10-year HKD yields are in this case always below the range, except in March 2020 when they are just inside the range. This suggests that market participants

¹ See Lars Svensson, 'The simplest test of target zone credibility', *IMF Staff Papers*, 1991, 655-665.

² With the maximal exchange rate adjustment being 0.64%, the exchange rate can move by (on average) at most 0.064% per annum.



attached little weight to the risk of the currency board being broken. However, it is compatible with the idea that the HKMA might decide to switch the peg to the renminbi, potentially leading to an appreciation of the HKD against the USD.

Conclusion

There are two main conclusions of the analysis. First, with the currency board having remained unchanged for 38 years, it is clear that the likelihood of a collapse of the peg must on average have been very low, perhaps a fraction of a percent per annum. Had the probability been materially higher, one would have expected to see one or several episodes in which the currency board was overrun. Second, the HK dollar peg appears highly credible to market participants. If anything, a strengthening of the HKD above 7.75 HKD seems more likely than a weakening below 7.85 HKD, as evidenced by the fact that the HKD 10-year yield has been persistently below the range implied by the analysis above.

Such an appreciation of the HKD is compatible with the peg being switched from the USD to the renminbi, and the latter appreciating against the USD. While such a switch seems unlikely in the near term, from an historical and political perspective it remains a possibility in the more distant future.

APPENDIX

A1. The interest rate test

To understand the test, consider the situation at the end of March 2021, when the spot exchange rate was 7.7735 HKD/ USD, and the 12-month USD Libor rate was 0.28%.

A Hong Kong based investor who buys USD can then earn the Libor rate of 0.28%. The return on this investment in HKD depends on how the HKD exchange rate evolves over the 12-month holding period. There are two possible outcomes:

- 1. The HKD strengthens. If the currency board continues to operate, it can at most strengthen to 7.75 HKD. If so, the investor will make an exchange rate loss of 7.75/7.7735 - 1 = 0.30%. The total investment income is then 0.28% -0.30% = -0.02%.
- 2. The HKD weakens. If the currency boards remains in force, it can at most depreciate to 7.85 HKD. If so, the investor will make an exchange rate gain of 7.85/7.7735–1 = 0.98% for a total gain of 1.26%.

In brief, Hong Kong based investors who expect the peg to remain in force expected that cost/return to borrowing/ lending in USD will be somewhere in the range of -0.02% to 1.26%. Only market participants who expect the peg to be broken will be willing to borrow or lend at HKD interest rates outside of this range.

- · Investors would be unwilling to borrow at a HKD interest rate above 1.26% unless they expect the peg to be broken and the HKD to depreciate beyond 7.85 HKD/USD (since the maximum cost of borrowing in USD is 1.26% if the peg remains in force).
- Similarly, investors would be unwilling to lend at a HKD interest rate below -0.02% unless they expect the peg to be broken and the HKD to appreciate above 7.75 HKD/USD (since the minimum return to lending in USD is -0.02% if the peg remains in force).



Important Information

The value of investments and the income derived from them can fall as well as rise, and past performance is no indicator of future performance. Investment products may be subject to investment risks involving, but not limited to, possible loss of all or part of the principal invested.

This document does not constitute and shall not be construed as a prospectus, advertisement, public offering or placement of, nor a recommendation to buy, sell, hold or solicit, any investment, security, other financial instrument or other product or service. It is not intended to be a final representation of the terms and conditions of any investment, security, other financial instrument or other product or service. This document is for general information only and is not intended as investment advice or any other specific recommendation as to any particular course of action or inaction. The information in this document does not take into account the specific investment objectives, financial situation or particular needs of the recipient. You should seek your own professional advice suitable to your particular circumstances prior to making any investment or if you are in doubt as to the information in this document.

Although information in this document has been obtained from sources believed to be reliable, no member of the EFG group represents or warrants its accuracy, and such information may be incomplete or condensed. Any opinions in this document are subject to change without notice. This document may contain personal opinions which do not necessarily reflect the position of any member of the EFG group. To the fullest extent permissible by law, no member of the EFG group shall be responsible for the consequences of any errors or omissions herein, or reliance upon any opinion or statement contained herein, and each member of the EFG group expressly disclaims any liability, including (without limitation) liability for incidental or consequential damages, arising from the same or resulting from any action or inaction on the part of the recipient in reliance on this document.

The availability of this document in any jurisdiction or country may be contrary to local law or regulation and persons who come into possession of this document should inform themselves of and observe any restrictions. This document may not be reproduced, disclosed or distributed (in whole or in part) to any other person without prior written permission from an authorised member of the EFG group. This document has been produced by EFG Asset Management (UK) Limited for use by the EFG group and the worldwide subsidiaries and affiliates within the EFG group. EFG Asset Management (UK) Limited is authorised and regulated by the UK Financial Conduct Authority, registered no. 7389746. Registered address: EFG Asset Management (UK) Limited, Leconfield House, Curzon Street, London W1J 5JB, United Kingdom, telephone +44 (0)20 7491 9111.

If you have received this document from any affiliate or branch referred to below, please note the following:

Bahamas: EFG Bank & Trust (Bahamas) Ltd. is licensed by the Securities Commission of The Bahamas pursuant to the Securities Industry Act, 2011 and Securities Industry Regulations, 2012 and is authorised to conduct securities business in and from The Bahamas including dealing in securities, arranging deals in securities, managing securities and advising on securities. EFG Bank & Trust (Bahamas) Ltd. is also licensed by the Central Bank of The Bahamas pursuant to the Banks and Trust Companies Regulation Act, 2000 as a Bank and Trust company.

Bahrain: EFG AG Bahrain Branch is regulated by the Central Bank of Bahrain with registered office at Bahrain Financial Harbour, West Tower – 14th Floor, Kingdom of Bahrain.

Bermuda: EFG Wealth Management (Bermuda) Ltd. is an exempted company incorporated in Bermuda with limited liability. Registered address: Thistle House, 2nd Floor, 4 Burnaby Street. Hamilton HM 11. Bermuda

Cayman Islands: EFG Bank is licensed by the Cayman Islands Monetary Authority for the conduct of banking business pursuant to the Banks and Trust Companies Law of the Cayman Islands. EFG Wealth Management (Cayman) Ltd. is licensed by the Cayman Islands Monetary Authority for the conduct of trust business pursuant to the Banks and Trust Companies Law of the Cayman Islands, and for the conduct of securities investment business pursuant to the Securities Investment Business Law of the Cayman Islands.

Chile: EFG Corredores de Bolsa SpA is licensed by the Superintendencia de Valores y Seguros ("SVS", Chilean securities regulator) as a stock broker authorised to conduct securities brokerage transactions in Chile and ancillary regulated activities including discretionary securities portfolio management, arranging deals in securities and investment advice. Registration No: 215. Registered address: Avenida Isidora Goyenechea 2800 Of. 2901, Las Condes, Santiago.

Cyprus: EFG Cyprus Limited is an investment firm established in Cyprus with company No. HE408062, having its registered address at Kennedy 23, Globe House, 6th Floor, 1075, Nicosia, Cyprus. EFG Cyprus Limited is authorised and regulated by the Cyprus Securities and Exchange Commission (CySEC).

Dubai: EFG (Middle East) Limited is regulated by the Dubai Financial Services Authority with a registered address of level 15, Gate Building, Dubai International Financial Centre, Dubai, UAE.

Guernsey: EFG Private Bank (Channel Islands) Limited is licensed by the Guernsey Financial Services Commission.

Hong Kong: EFG Bank AG is authorised as a licensed bank by the Hong Kong Monetary Authority pursuant to the Banking Ordinance (Cap. 155, Laws of Hong Kong) and is authorised to carry out Type 1 (dealing in securities), Type 4 (advising on securities) and Type 9 (asset management) regulated activity in Hong Kong.

Jersey: EFG Wealth Solutions (Jersey) Limited is regulated by the Jersey Financial Services Commission in the conduct of investment business under the Financial Services (Jersey)

Liechtenstein: EFG Bank von Ernst AG is regulated by the Financial Market Authority Liechtenstein, Landstrasse 109, P.O. Box 279, 9490 Vaduz, Liechtenstein.

Luxembourg: EFG Bank (Luxembourg) S.A. is listed on the official list of banks established in Luxembourg in accordance with the Luxembourg law of 5 April 1993 on the financial sector (as amended) (the "Law of 1993"), held by the Luxembourg supervisory authority (Commission de Surveillance du Secteur Financier), as a public limited company under Luxembourg law (société anonyme) authorised to carry on its activities pursuant to Article 2 of the Law of 1993. Luxembourg residents should exclusively contact EFG Bank (Luxembourg) S.A., 56 Grand Rue, Luxembourg 2013 Luxembourg, telephone +352 264541, for any information regarding the services of EFG Bank (Luxembourg) S.A.

Monaco: EFG Bank (Monaco) SAM is a Monegasque Public Limited Company with a company registration no. 90 S 02647 (Registre du Commerce et de l'Industrie de la Principauté de Monaco). EFG Bank (Monaco) SAM is a bank with financial activities authorised and regulated by the French Prudential Supervision and Resolution Authority and by the Monegasque Commission for the Control of Financial Activities. Registered address: EFG Bank (Monaco) SAM, Villa les Aigles, 15, avenue d'Ostende – BP 37 – 98001 Monaco (Principauté de Monaco), telephone: +377 93 15 11 11. The recipient of this document is perfectly fluent in English and waives the possibility to obtain a French version of this publication.

People's Republic of China ("PRC"): EFG Bank AG Shanghai Representative Office is approved by China Banking Regulatory Commission and registered with the Shanghai Administration for Industry and Commerce in accordance with the Regulations of the People's Republic of China for the Administration of Foreign-invested Banks and the related implementing rules. Registration No: 310000500424509. Registered address: Room 65T10, 65 F, Shanghai World Financial Center, No. 100, Century Avenue, Pudong New Area, Shanghai. The business scope of EFG Bank AG Shanghai Representative Office is limited to non-profit making activities only including liaison, market research and consultancy.

Portugal: The Portugal branch of EFG Bank (Luxembourg) S.A. is registered with the Portuguese Securities Market Commission under registration number 393 and with the Bank of Portugal under registration number 280. Taxpayer and commercial registration number: 980649439. Registered address: Av. da Liberdade, No 131, 60 Dto – 1250-140 Lisbon, Portugal

Singapore: The Singapore branch of EFG Bank AG (UEN No. T03FC6371J) is licensed by the Monetary Authority of Singapore as a wholesale bank to conduct banking business and is an Exempt Financial Adviser as defined in the Financial Advisers Act and Exempt Capital Markets Services Licensee as defined in the Securities and Futures Act.

Switzerland: EFG Bank AG, Zurich, including its Geneva and Lugano branches, is authorised and regulated by the Swiss Financial Market Supervisory Authority (FINMA). Registered address: EFG Bank AG, Bleicherweg 8, 8001 Zurich, Switzerland. Swiss Branches: EFG Bank SA, 24 quai du Seujet, 1211 Geneva 2 and EFG Bank SA, Via Magatti 2 6900 Lugano.

United Kingdom: EFG Private Bank Limited is authorised by the Prudential Regulation Authority and regulated by the Financial Conduct Authority and the Prudential Regulation Authority, registered no. 144036. EFG Private Bank Limited is a member of the London Stock Exchange. Registered company no. 2321802. Registered address: EFG Private Bank Limited, Leconfield House, Curzon Street, London W1J 5JB, United Kingdom, telephone +44 (0)20 7491 9111. In relation to EFG Asset Management (UK) Limited please note the status disclosure appearing above.

United States: EFG Asset Management (UK) Limited is an affiliate of EFG Capital, a U.S. Securities and Exchange Commission ("SEC") registered broker-dealer and member of the Financial Industry Regulatory Authority ("FINRA") and the Securities Investor Protection Corporation ("SIPC"). None of the SEC, FINRA or SIPC, have endorsed this document or the services and products provided by EFG Capital or its U.S. based affiliate, EFGAM Americas. EFGAM Americas is registered with the SEC as an investment adviser. Securities products and brokerage services are provided by EFG Capital, and asset management services are provided by EFGAM Americas. EFG Capital and EFGAM Americas are affiliated by common ownership and may maintain mutually associated personnel. This document is not intended for distribution to U.S. persons or for the accounts of U.S. persons except to persons who are "qualified purchasers" (as defined in the United States Investment Company Act of 1940, as amended (the "Investment Company Act")) and "accredited investors" (as defined in Rule 501(a) under the Securities Act). Any securities referred to in this document will not be registered under the Securities Act or qualified under any applicable state securities statutes. Any funds referred to in this document will not be registered as investment companies under the Investment Company Act. Analysts located outside of the United States are employed by non-US affiliates that are not subject to FINRA regulations.